

TC-08

Temperature Logger

User's Guide



Contents

1 Welcome	1
2 General information	2
1 Conformance	
2 Software licence conditions	2
3 Trademarks	
4 Warranty	3
5 Minimum system requirements	3
6 Long term support	3
3 Getting started	4
1 Usage	4
2 Connecting the TC-08	4
3 Single channel terminal board (PP624)	6
4 Background information	7
1 How a thermocouple works	7
5 Glossary	8



1 Welcome

Thank you for buying a TC-08 from Pico Technology!

The TC-08 is a temperature and voltage data logger designed to support multiple thermocouples. With PicoLog 6 software, the unit can be used with any laptop or PC running Windows, macOS or Linux.


The TC-08 provides <u>cold junction compensation</u> for thermocouples and the software supports up to 20 TC-08 devices.

To measure voltage, you can plug the optional TC-08 single-channel terminal board (PP624) into one channel on the data logger. It has a set of screw terminals, allowing you to connect sensors with voltage or current outputs to the data logger without any need for soldering.

For an explanation of how to use the software please refer to the <u>A to Z of Data acquisition and logging</u>. For detailed technical information, please refer to the <u>TC-08 Data Sheet</u> and the <u>TC-08 Single-Channel</u> <u>Terminal Board User's Guide</u>.

Software Development Kit

You can download a free Software Development Kit (SDK) from www.picotech.com/downloads. This enables you to write your own applications to control the TC-08. Refer to the TC-08 Programmer's Guide for further information.



For safety information, please read the *Quick Start Guide* supplied with the data logger. For the most recent version of the *Quick Start Guide*, please download it from our website <u>here</u>.

2 General information

2 General information

2.1 Conformance

The TC-08 temperature and voltage data logger complies with CE marking regulations and FCC Part 15 Subpart B.

For more information, please refer to your product's EU Declaration of Conformity, available for download from TC-08 manuals.

2.2 Software licence conditions

Grant of license. The material contained in this release is licensed, not sold. Pico Technology Limited ('Pico') grants a license to the person who installs this software, subject to the conditions listed below.

Access. The licensee agrees to allow access to this software only to persons who have been informed of and agree to abide by these conditions.

Usage. The software in this release is for use only with Pico products or with data collected using Pico products.

Copyright. Pico claims the copyright of and reserves the rights to all material (software, documents etc) contained in this release.

Liability. Pico and its agents shall not be liable for any loss or damage, howsoever caused, related to the use of Pico equipment or software, unless excluded by statute.

Fitness for purpose. No two applications are the same, so Pico cannot guarantee that its equipment or software is suitable for a given application. It is therefore the user's responsibility to ensure that the product is suitable for the user's application.

Mission-critical applications. Because the software runs on a computer that may be running other software products, and may be subject to interference from these other products, this license specifically excludes usage in 'mission-critical' applications, for example life-support systems.

Viruses. This software was continuously monitored for viruses during production. However, the user is responsible for virus checking the software once it is installed.

Support. No software is ever error-free, but if you are dissatisfied with the performance of this software, please contact our technical support staff.

Upgrades. We provide upgrades, free of charge, from www.picotech.com. We reserve the right to charge for updates or replacements sent out on physical media.

2.3 Trademarks

Pico Technology and *PicoLog* are trademarks of Pico Technology Limited, registered in the United Kingdom and other countries.

PicoLog and Pico Technology are registered in the U.S. Patent and Trademark Office.

Linux is the registered trademark of Linus Torvalds, registered in the U.S. and other countries.

macOS is a trademark of Apple Inc., registered in the U.S. and other countries.

Windows is a registered trademark of Microsoft Corporation in the USA and other countries.

2.4 Warranty

Pico Technology **warrants** upon delivery, and for a period of 5 years unless otherwise stated from the date of delivery, that the goods will be free from defects in material and workmanship.

Pico Technology shall not be liable for a breach of the warranty if the defect has been caused by fair wear and tear, willful damage, negligence, abnormal working conditions or failure to follow Pico Technology's spoken or written advice on the storage, installation, commissioning, use or maintenance of the Goods or (if no advice has been given) good trade practice; or if the Customer alters or repairs such goods without the written consent of Pico Technology.

2.5 Minimum system requirements

To ensure that your TC-08 data logger operates correctly, you must have a computer with at least the minimum system requirements as shown in the following table. The performance of the data logger will be better with a more powerful PC, and will benefit from a multi-core processor.

	Specification
Operating system	Windows 7, Windows 8, Windows 10. 32-bit and 64-bit versions. Software is also available for Linux (64-bit) and macOS operating systems.
Processor	
Memory	As required by the operating system.
Free disk space	
Ports	<u>USB 3.0</u> or <u>USB 2.0</u> port(s)

2.6 Long term support

Software upgrades and beta versions are available to download from our <u>website</u>. You can also call or email our technical specialists for support, or visit our <u>support forum</u>. All of these services are available free of charge for the lifetime of the product.

4 Getting started

3 Getting started

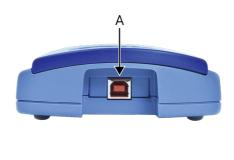
3.1 Usage

Note: Do not expose the TC-08 to a direct heat source (e.g. sunlight) as heating/cooling of the device may cause inaccurate readings.

3.2 Connecting the TC-08



- A. USB socket
- B. Status LED
- C. Miniature thermocouple sockets (1 to 8)

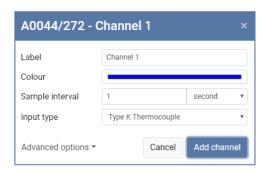


Install the PicoLog software before connecting a TC-08 for the first time.

To begin using the TC-08, connect it to the USB port on your computer using the cable provided. Next, connect a thermocouple to one of the miniature sockets and start the PicoLog software. On your screen you will see an image of the TC-08 in the **Devices** tab:



 Select the channel corresponding to the location you chose for the thermocouple. The channel setup dialog will then display, allowing you to configure the channel. You can type in a channel Label and choose a channel Color, Sample interval and Input type (thermocouple type). You also have an advanced option to set Custom scaling:

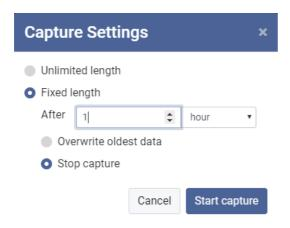


2. Click Add channel. The selected channel (in this case, channel 1) on the TC-08 will be highlighted in a color corresponding to the plot line Color chosen when the channel was set up. The Maths channel configurator will appear in the Devices tab as a small calculator. The thermocouple channel will be displayed in the Channels & Axes column on the right of the screen and also the Start recording, Pause, Delete, Save and Export buttons will be available:



Note: To make the configuration of multiple channels easier you can hold Ctrl (Windows and Linux) or cmd (macOS) and click on the channels to be configured. Then release Ctrl (or cmd) and click one of the channels, or press enter, to display the channel setup dialog box.

3. Click the red **Start recording** button and choose a **Capture** setting of either **Unlimited** or **Fixed length**. Don't forget to ensure there is sufficient PC storage capacity. Then click **Start capture**:



6 Getting started

TIP: Status LED

- When PicoLog has established a connection to the device, the LED will be green.
- When PicoLog is capturing readings, the LED will change to alternating red and green.

3.3 Single channel terminal board (PP624)

The <u>PP624 Single-Channel Terminal Board</u> is an accessory for the TC-08 data logger. The screw terminals allow wires to be attached to the data logger without soldering and enable the TC-08 to measure voltages in the ranges ± 5 V, ± 500 mV and ± 50 mV, or 4-20 mA current loop.



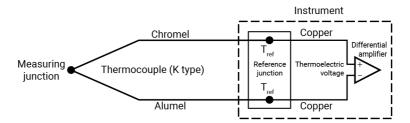
4 Background information

4.1 How a thermocouple works

In 1821 the German physicist Thomas Seebeck discovered that if two dissimilar conductors were joined at each end, into a loop, and the two ends were maintained at different temperatures, a magnetic field was generated. This was due to a thermoelectric current and became known as the Seebeck effect.

A thermocouple is a temperature sensor consisting of two wires of dissimilar metals which are joined at one end called the measuring junction. When this junction is heated or cooled, a temperature gradient generates a thermoelectric voltage along the wires.

To determine the actual temperature at the measuring junction, the instrument measures its internal temperature at a reference junction (Tref) and the thermoelectric voltage generated in the thermocouple wires is also measured. This data is then referenced to Seebeck coefficient tables for the particular thermocouple in use.



Note: More information on choosing and using thermocouples can be found on our <u>Thermocouple selection and use</u> page. You can also read more about thermocouple tolerances <u>here</u>.

8 Glossary

5 Glossary

Cold junction compensation (CJC). A method of compensating for ambient temperature variations in thermocouple circuits.

Thermocouple. A device consisting of two dissimilar metals joined together. The thermoelectric voltage developed between the two junctions is proportional to the temperature difference between the junctions.

Type B thermocouple. Type B thermocouples are made from platinum and rhodium and are suitable for high temperature measurements of up to 1820 °C. Unusually, due to the shape of their temperature / voltage curve, type B thermocouples give the same output at 0 °C as at 42 °C.

Type E thermocouple. Type E thermocouples are made from chromel and constantan. They have a high output (68 μ V/°C), making them well suited to low-temperature (cryogenic) use. They are non-magnetic.

Type J thermocouple. Type J thermocouples are made from iron and constantan. They measure temperatures in the range -210 to +1200 °C. The main application is with old equipment that can not accept the more modern thermocouple. J types should not be used above 760 °C, as an abrupt magnetic transformation will cause permanent decalibration.

Type K thermocouple. Type K thermocouples are low-cost, general-purpose thermocouples, made from chromel and alumel, operating in the -270 °C to +1370 °C temperature range. Sensitivity is approx $41 \,\mu\text{V/°C}$.

Type N thermocouple. Type N thermocouples are made from nicrosil and nisil. The high stability and resistance to high-temperature oxidation of these thermocouples make them suitable for measuring high temperatures. They are less expensive than platinum types B,R, and S and were designed to be an improved type K.

Type R thermocouple. Type R thermocouples are made from platinum and rhodium, and are suitable for high-temperature measurements of up to 1760 °C. Low sensitivity (10 μ V/°C) and high cost make them unsuitable for general purpose use.

Type S thermocouple. Type S thermocouples are made from platinum and rhodium, and are suitable for high-temperature measurements of up to 1760 °C. Low sensitivity (10 μ V/°C) and high cost make these thermocouples unsuitable for general purpose use. Due to their high stability, type S thermocouples are used as the standard of calibration for the melting point of gold.

Type T thermocouple. Type T thermocouples are made from copper and constantan, are highly accurate, and operate in the -270 °C to +400 °C temperature range.

USB. Universal Serial Bus. This is a standard port that enables you to connect external devices to PCs. A full-speed USB 2.0 port operates at up to 480 megabits per second. The TC-08 is also compatible with any USB port from USB 1.1 upwards.

United Kingdom headquarters:

Pico Technology James House Colmworth Business Park ST NEOTS Cambridgeshire PE19 8YP United Kingdom

Tel: +44 (0) 1480 396 395

sales@picotech.com support@picotech.com

www.picotech.com

North America regional office:

Pico Technology 320 N Glenwood Blvd Tyler Texas 75702 United States of America

Tel: +1 800 591 2796

sales@picotech.com support@picotech.com Asia-Pacific regional office:

Pico Technology Room 2252, 22/F, Centro 568 Hengfeng Road Zhabei District Shanghai 200070 PR China

Tel: +86 21 2226-5152

pico.china@picotech.com

usbtc08.en r9 2019-04-29 Copyright © 2005-2019 Pico Technology Limited. All rights reserved.