



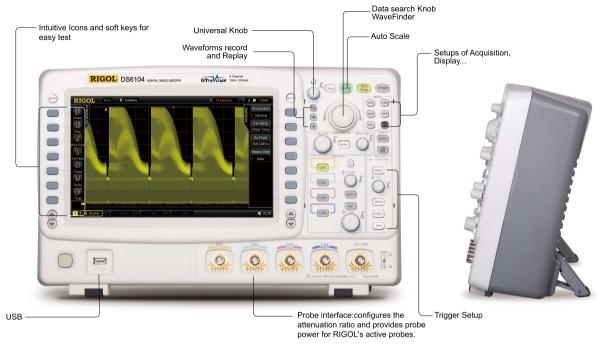


DS6000 Series Digital Oscilloscope

- · Bandwidth 1 GHz, 600 MHz
- · Sample Rate Up to 5 GSa/s
- Channels 2 or 4
- Memory 140 Mpts (Standard)
- Capture rate Up to 180,000 waveforms per second
- · Waveform recording Up to 180,000 frames
- Innovative "UltraVision" technology
- A variety of Trigger functions and Automatic measurements with statistics
- Support serial bus trigger and decode
- Dedicated data search knob" WaveFinder "
- Complete Connectivity USB,LAN(LXI-C),WVGA,GPIB(Option)...
- · Built-in 1GBytes Flash Memory
- · Battery power option

DS6000 series adopt many today's new technologies to achieve high performance, abundant features in the same class. It's designed to aim at the requirements of the largest digital oscilloscope market segment from the communications, semiconductor, computing, aerospace defense, instrumentation, research/education, industrial electronics, consumer electronics and automotive industries with its innovative technology, industry leading specifications, powerful trigger functions and broad analysis capabilities.

DS6000 Series Digital Oscilloscope



Product Dimensions: Width × Height × Depth=399mm × 255.3mm × 123.8mm Weight:5.35 kg(without battery)

▶ Key features of DS6000 series

1. Industry-leading specifications

- Up to 1 GHz BW with 5 GSa/s sample rate
- Standard 140 Mpts deep memory
- Up to 180,000 waveforms per second capture rate
- Up to 180,000 frames for waveform record and replay

2. Innovative UltraVision technology

- Deeper Memory Depth(Std.140M pts)
- Higher Waveform capture rate (Up to 180wfms/s)
- Real Time waveform record & replay
- Multi-level intensity grading display

3.Broad applications

- A variety of Trigger functions and Automatic measurements with statistics
- Serial bus trigger and decode such as I2C, SPI, RS232, CAN...
- Advanced math function
- Complete Connectivity
- A variety of Probes and accessories

4. Attractive profile

- Large display: 10.1 inch WVGA (800x480), LED backlight
- Shallow depth: reduces the space occupied
- Light weight: easy for hand carry even with battery power option

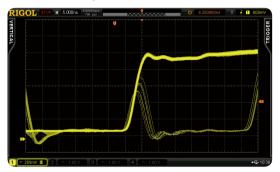
Model	DS6104	DS6102	DS6064	DS6062
Bandwidth	1 GHz	1 GHz	600 MHz	600 MHz
Max. Sample rate	5 GSa/s	5 GSa/s	5 GSa/s	5 GSa/s
Memory(Standard)	140 Mpts	140 Mpts	140 Mpts	140 Mpts
Channels	4	2	4	2
Waveform capture rate	Up to 180,000 waveforms per second			
Frames recorded	Up to 180,000 frames			

► Recommended RIGOL probes

Model	Descriptions
RP3500	500MHz Passive Probe (Standard for DS6062,DS6064)
RP5600	600MHz Passive Probe (Standard for DS6102,DS6104)
RP7150 1.5GHz Active Probe (Option for DS6000 series)	
RP6150	1.5GHz Passive Probe (Option for DS6000 series)

Features and Benefits

UltraVision: Up to 180K Waveforms/s Waveform capture rate



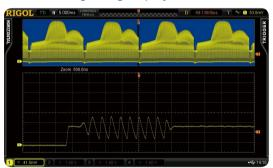
Find the infrequent problem easily

UltraVision: Realtime waveform record,replay, analysis function (std.)



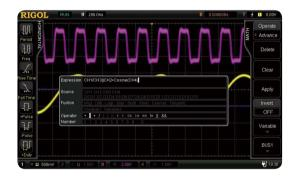
- Up to 180,000 frames recorded
- "WaveFinder"--Dedicated data search knob
- Replay and analyze the recorded waveforms

UltraVision: Deeper Memory with Multi-Level intensity grading display

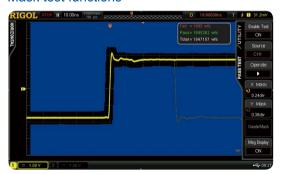


Provide the capability to see both the panorama and detail simultaneously

Advanced math function (user defined)



Mask test functions



User defined Mask, Pass/Fail counts, Stop on Fail, Fail Alarm

Automatic measurements with statistics



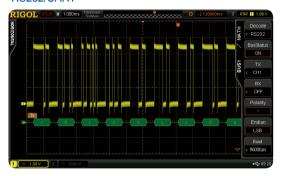
- · Automatic measurements for Horizontal and vertical parameters
- Display up to 5 measurement items with statistics simultaneously
- Display all measurement items with the current value in the screen
- Intuitive icon and soft key operation for simplified testing

Serial bus decoding functions

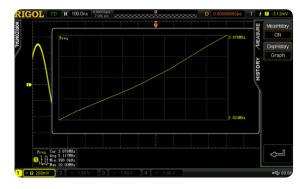
I2C Decoding



RS232/UART



Measurement History: Show the trend of the parameters




Complete Connectivity



▶ The probes supported by DS6000 series:

Model Number	Attenuation Ratio	Bandwidth	Input R	Max.Input voltage	Recommended applications
RP2200	1:1 or 10:1	1X: DC~7 MHz	1X: 1MΩ ±2%	1X: CAT II 150 V AC	Small signal test (1X)
		10X:DC~150 MHz	10X: 10 MΩ±2%	10X: CAT II 300V AC	General purpose test
RP3300	1:1 or 10:1	1X: DC~8 MHz	1X: 1 MΩ ±2%	1X: CAT II 150 V AC	Small signal test (1X)
		10X:DC~350 MHz	10X: 10 MΩ±2%	10X: CAT II 300V AC	General purpose test
RP3500	10:1	DC~500 MHz	10 MΩ±2%	CAT II 300VAC	General purpose test
RP5600	10:1	DC~600 MHz	10 MΩ±2%	CAT II 300VAC	General purpose test
RP6150	10:1	DC~1.5 GHz	500 Ω±10 Ω	CAT I 10VAC	High frequency single ended
					small signal test
RP1300H	100:1	DC~300 MHz	100 ΜΩ	CAT I 2000V (DC+AC),	High voltage test
				CAT II 1500 V (DC+AC)	
RP1050H	1000:1	DC~50 MHz	10 MΩ±0.5%	DC: 0~15KV DC	High voltage test
				AC: pulse <=30 KVp-p	
				AC: sine wave <=10 KVrms	
RP7150	10:1	DC~1.5 GHz	Differential mode:	30V Peak, CAT I	Differential /Single ended
			50 kΩ±1%		high frequency signal test
			Single ended mode:		
			37 kΩ±1%		

RP2200 150MHz Passive Probe



RP3300 350MHz Passive Probe



RP6150 1.5GHz Passive Probe



RP5600 600MHz Passive Probe



- 600MHz Bandwidth
- 10:1 passive probe
- Shipped with probe positioner and its accessories
- Identified by DS6000 automatically

RP1300H 300MHz High Voltage Probe



RP3500 500MHz Passive Probe



RP7150 1.5GHz Active Probe



- 1.5GHz Bandwidth
- Active probe supports both differential and single-ended measurements
- Shipped with the browser probe head
- Provides many kinds of probe connection accessories
- Identified by DS6000 automatically

RP1050H 50MHz High Voltage Probe



▶ Other accessories







Optional USB-GPIB adapter for remote control



Rack mount kit option



Battery power option

All the specifications are guaranteed except the parameters marked with "Typical" and the oscilloscope needs to operate for more than 30 minutes under the specified operation temperature.

Sample	
Sample Mode	Real-time Sample, Equivalent Sample
Real Time	5 GSa/s (single-channel)
Sample Rate	2.5 Gsa/s (dual-channel)
Equivalent	100 Gsa/s
Sample Rate	
Peak Detect	200 ps (single-channel)
	400 ps (dual-channel)
Averaging	After all the channels finish N samples at the
	same time, N can be 2, 4, 8, 16, 32, 64, 128,
	256, 512, 1024, 2048, 4096 or 8192.
High Resolution	12 bits of resolution when ≥5 µs/div @ 5 GSa/s
	(or ≥10 μs/div @ 2.5 GSa/s).
Memory Depth	single-channel: Auto, 14k pts, 140k pts, 1.4M
	pts, 14M pts and 140M pts are available
	dual-channel: Auto, 7k pts, 70k pts, 700k pts,
	7M pts and 70M pts are available

Input		
Number of	DS6XX4: four channels	
Channels	DS6XX2: two channels	
Input Coupling	DC, AC or GND (Ground)	
Input Impedance	(1 MΩ±1%) (14 pF±3 pF)	
	or 50 Ω±1.5%	
Probe	0.001X, 0.01X, 0.1X, 1X, 2X, 5X, 10X, 20X,	
Attenuation	50X, 100X, 200X, 500X, 1000X	
Coefficient		
Maximum Input	Maximum Input Voltage of the Analog Channel	
Voltage (1MΩ)	CAT I 300 Vrms, CAT II 100 Vrms,	
	Transient Overvoltage 1000V pk	
	with RP2200 10:1 probe: CAT II 300 Vrms	
	with RP3300 10:1 probe: CAT II 300 Vrms	
	with RP3500 10:1 probe: CAT II 300 Vrms	
	with RP5600 10:1 probe: CAT II 300 Vrms	

Horizontal		
Timebase Scale	DS606X: 1 ns/div to 50 s/div	
	DS610X: 500 ps/div to 50 s/div	
Timebase Accuracy	≤ ±(15 + 2 ×instrument age in years) ppm	
Delay Range	Pre-trigger (negative delay): ≥1 screen width	
	Post-trigger (positive delay): 1 s to 1000 s	
Timebase Mode	Y-T, X-Y, Roll, Time Delayed	
Number of XYs	2 simultaneously	
Waveform Capture	150,000 wfms (vector display);	
Rate ¹	180,000 wfms (dots display)	

Vertical			
Bandwidth (-3dB)	DS606X: DC to 600 MHz		
	DS610X: DC to 1 GHz		
Single-shot Bandwidth	DS606X: DC to 600 MHz		
	DS610X: DC to 1 GHz (each channel)		
Vertical Resolution	8bits, two channels sample at the		
	same time		
Vertical Scale	2 mV/div to 5 V/div (1 MΩ)		
	2 mV/div to 1 V/div (50 Ω)		
Offset Range	2 mV/div to 120 mV/div: ± 1.2V (50 Ω)		
	125 mV/div to 1 V/div: ± 12V (50 Ω)		
	2 mV/div to 225 mV/div: ± 2V (1MΩ)		
	230 mV/div to 5 V/div: ± 40V (1MΩ)		
Bandwidth Limit ²	20 MHz or 250 MHz		
Low Frequency Response	≤5 Hz (on BNC)		
(AC Coupling -3dB)			
DC Gain Accuracy	±2% full scale		
DC Offset Accuracy	200 mV/div to 5 V/div:		
	0.1 div ± 2 mV±0.5% offset value		
	2 mV/div to 195 mV/div:		
	0.1 div ± 2 mV±1.5% offset value		
ESD Tolerance	±2 kV		
Channel to Channel	DC to maximum band width: >40 dB		
Isolation			

Trigger					
Trigger Level Range		Internal ± 6 div from center scre			
		EXT	± 0.8 V		
Trigger mode		Auto, No	Auto, Normal, Single		
Holdoff Range		100 ns to	10 s		
High Frequency Reje	ction ²	50 kHz			
Low Frequency Reject	ction ²	5 kHz			
Edge Trigger					
Edge Type	Risir	Rising, Falling, Rising&Falling			
Pulse Trigger					
withi		Positive Pulse Width (greater than, lower than,			
		within specific interval)			
		Negative Pulse Width (greater than, lower than,			
		in specific	interval)		
Pulse Width Range 4 ns to 4 s					
Slope Trigger					
Slope Condition	Slope Condition Positive Slope (greater than, lower than, within specific interval) Negative Slope (greater than, lower than,				
		in specific	interval)		
Time Setting 10 ns to 1 s					

Video Trigger	
Signal Standard	Support standard NTSC, PAL and SECAM
Line Frequency	broadcasting standards, the range of the
Range	number of lines is from 1 to 525 (NTSC)
	and 1 to 625 (PAL/SECAM)
Pattern Trigger	
Pattern Setting	H, L, X, Rising Edge, Falling Edge
RS232/UART Trigger	
Trigger Condition	Start, Error, Check Error, Data
Baud Rate	2400bps, 4800bps, 9600bps, 19200bps,
	38400bps, 57600bps, 115200bps, User
Data Bits	5 bit, 6 bit, 7 bit, 8 bit
I2C Trigger	
Trigger Condition	Start, Restart, Stop, Missing ACK, Address,
	Data, A&D
Address Bits	7 bit, 10 bit
Address Range	1 to 127
Byte Length	0 to 5
Data Qualifier	Equal to, Greater than, Less than
SPI Trigger	
Trigger Condition	CS, Timeout
Timeout Value	100 ns to 999 ns
Data Bits	4 bit to 32 bit
Data Line Setting	H, L, X
Clock Edge	Rising Edge, Falling Edge
Signal Type	Rx, Tx, CAN_H, CAN_L, Differential
CAN Trigger	
Trigger Condition	SOF, EOF, Frame Type
Baud Rate	10kbps, 20kbps, 33.3kbps, 50kbps,
	62.5kbps, 83.3kbps, 100kbps, 125kbps,
	250kbps, 500kbps, 800kbps, 1Mbps, User
Sample Point	5% to 95%
Frame Type	Data, Remote, Error, OverLoad
USB Trigger	
Signal Speed	Low Speed, Full Speed
Trigger condition	SOP, EOP, RC, Suspended, Exit Suspended

Measure				
Cursor	Manual Mode	Voltage Deviation between		
		Cursors (△V)		
		Time Deviation between		
		Cursors (△T)		
		Reciprocal of $\triangle T$ (Hz) (1/ $\triangle T$		
	Track Mode	Voltage and Time Values of		
		the Waveform Point		
	Auto Mode	Allow to display cursors		
		during auto measurement		
Auto Measurement	Measurements of Maximum, Minimum,			
	Peak-Peak Value, Top Value, Bottom Value,			
	Amplitude, Average, Mean Square Root,			
	Overshoot, Pre-shoot, Frequency, Period,			
	Rise Time, Fal	I Time, Positive Pulse Width,		
	Negative Pulse Width, Positive Duty Cy			
	Negative Duty Cycle, Delay A~B∮, Delay			
	A~B₹, Phase A~B∮, Phase A~B₹			
Number of	Display 5 measurements at the same time.			
Measurements				
Measurement Range	Screen or curs	or.		
Measurement	Average, Max, Min, Standard Deviation,			
Statistic	Number of Measurements			
Frequency Counter	Hardware 6 bits frequency counter			
	(channels available: DS606x, CH1/CH2;			
	DS610x, CH1/CH2/CH3/CH4)			

Math Operation	
Waveform Operation	A+B, A-B, A×B, A/B, FFT, Editable Advanced
	Operation, Logic Operation
FFT Window Function	Rectangle, Hanning, Blackman, Hamming
FFT Display	Split, Full Screen
FFT Vertical Scale	Linear RMS, dBV RMS
Logic Operation	AND, OR, NOT, XOR
Math Function	Intg, Diff, Log, Exp, Sqrt, Sine, Cosine, Tang
Number of Buses for	2
Decoding	
Decoding Type	Parallel(standard),RS232/UART(option),
	I2C(option),SPI(option)
Display	
Display Type	10.1 inches (257 mm) TFT LCD display
Display Resolution	800 Horizontal ×RGB×480 Vertical Pixel
Display Color	160,000 Color
Persistence Time	Minimum, 1 s, 2 s, 5 s, 10 s, 20 s, Infinite
Display Type	Dots, Vectors
Real-time Clock	Time and Date (user adjustable)
I/O	
Standard Ports	USB device, two USB host ports, LAN, VGA
	Output, 10 MHz Input/Output, Aux output
	(TrigOut, Quick Edge, PassFail, Calibration,
Printer Compatibility	PictBridge

General Specifications

	Probe Compensation Output				
	Output Voltage ²	About 3 V, peak-peak			
	Frequency ²	1 kHz			
	Power				
	Power Voltage	100-120 V/45-440 H	Z		
		100-240 V/45-65 Hz			
	Power	Maximum 150W			
	Fuse	3 A, T Degree, 250 \	/		
	Environment				
	Temperature Range	Operation: 0°C to +50)°C		
		Non-Operation: -20°C to +70°C			
	Cooling Method	fan cooling			
	Humidity Range	Under +35°C: ≤90% Relative Humidity			
		+35℃ to +50℃: ≤60% Relative Humidity			
	Altitude	Operation: under 3,000 meters			
		Non-Operation: under 15,000 meters			
	Physical Characteristic				
	Size ³	Width×Height×Depth =			
		399.0 mm×255.3 mm	n×123.8 mm		
	Weight⁴	Package Excluded	5.345 ± 0.2 kg		
		Package Included	10.8 ± 1 kg		
	Calibration Interval				
	The recommended calibration interval period is one year.				
	Regulatory Information	n			
	Electromagnetic	2004/108/EC			
	Compatibility	Execution standard EN 61326-1:2006 EN			
		61326-2-1:2006			
	Safety	UL 61010-1:2004 ; CAN/CSA-C22.2 NO.			
		61010-1-2004 ;			
		EN 61010-1:2001 ; I	EC 61010-1:2001		
1	Maximum value. In single channel mode, sine signal with 10 ns horizontal scale				

- 1. Maximum value. In single-channel mode, sine signal with 10 ns horizontal scale,

- 4 div input amplitude and 10 MHz frequency, edge trigger.

 Typical.

 Tilt tabs and handle folded, knob height included, front panel cover excluded.

 DS6104 model, standard configuration.

➤ Ordering Information

	Description	Order Number
Model	DS6104 (1 GHz, 4-channel)	DS6104
	DS6102 (1 GHz, dual-channel)	DS6102
	DS6064 (600 MHz, 4-channel)	DS6064
	DS6062 (600 MHz, dual-channel)	DS6062
Standard Accessories	Power Cord conforming to the standard of the country	-
	Front Panel Cover	FPC-DS-6
	USB Data Cable	CB-USB-150
	2 or 4 Passive Probes (600 MHz)	RP5600 (for DS610X)
	2 or 4 Passive Probes (500 MHz)	RP3500 (for DS606X)
	Quick Guide	-
	Resource CD (User's Guide and Application Software)	-
Optional Accessories	Active Differential Probe (1.5 GHz)	RP7150
	Passive Probe (1.5 GHz, 500 Ω Input)	RP6150
	Upgrade RP3500 to RP5600	UP-RP35to56
	11.1 V, 147 Wh Lithium Battery Set	BAT
	USB to GPIB Module	USB-GPIB
	Desk Mount Instrument Arm	ARM
	Rack Mount Kit	RM-DS-6
Decoding Options	RS232/UART Decording kit	SD-RS232-DS6
	I2C Decording kit	SD-I2C-DS6
	SPI Decording kit	SD-SPI-DS6 (For DS6XX4)

RIGOL